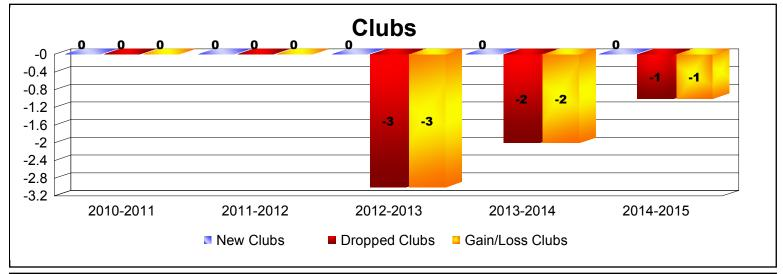
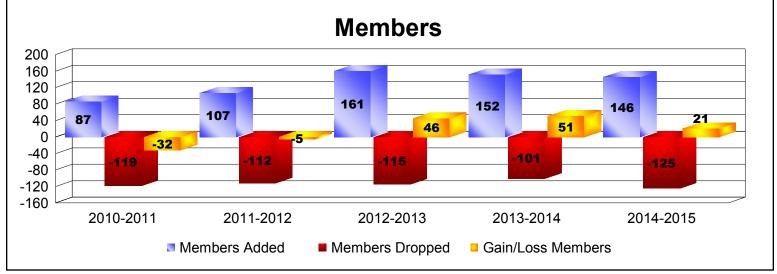
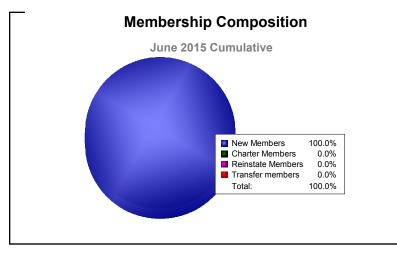
District 332 F

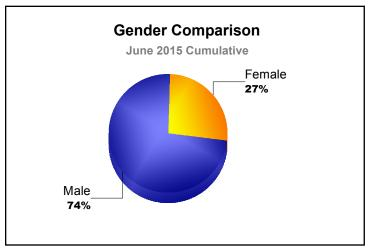
As of June 2015 Cumulative

Year	New Clubs	Dropped Clubs	Gain/ Loss Clubs	New Members	Charter Members	Reinstate Members	Transfer Members	Total Member Added	Total Members Dropped	Gain/ Loss Members
2010-2011	0	0	0	82	0	1	4	87	-119	-32
2011-2012	0	0	0	104	0	1	2	107	-112	-5
2012-2013	0	-3	-3	147	0	0	14	161	-115	46
2013-2014	0	-2	-2	148	0	0	4	152	-101	51
2014-2015	0	-1	-1	146	0	0	0	146	-125	21
Average	0	-1	-1	125	0	0	5	131	-114	16









MBR0065 Page 1 of 1 7/23/2015 9:10:01AM